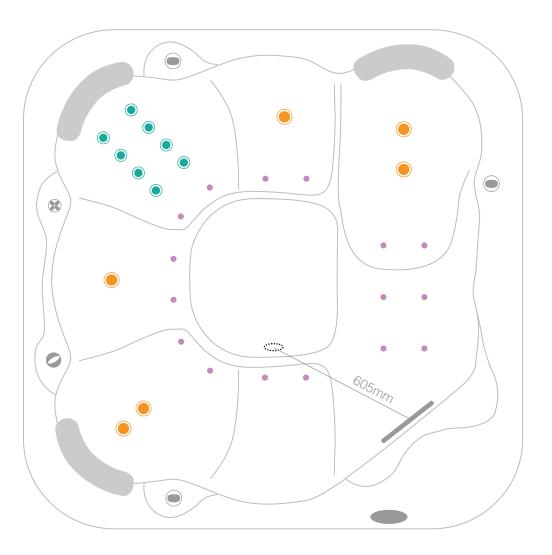
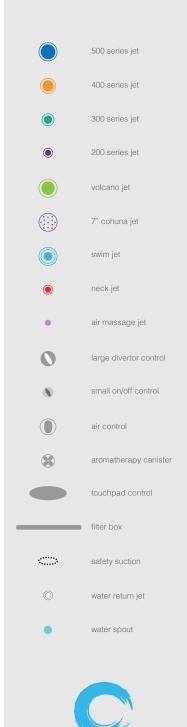
## myFavourite30STANDARD

technical specifications : 2025\_01 1990 x 1990 x 780



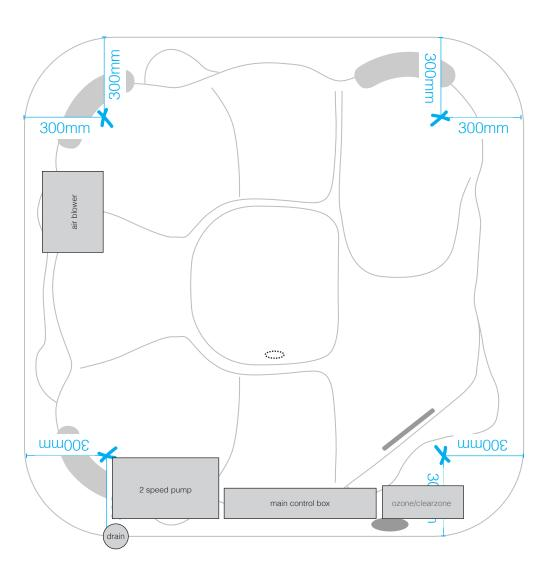


sapphire spas.

Sapphire Spas comply with Australian Standard AS1926.3-2010

## myFavourite30STANDARD

technical specifications : 2025\_01 1990 x 1990 x 780



LOCATION FOR PRE-POWER THROUGH SLAB (power supply in conduit or flex to be installed in concrete slab at a MAXIMUM of 40mm above slab height)



Sapphire Spas comply with Australian Standard AS1926.3-2010