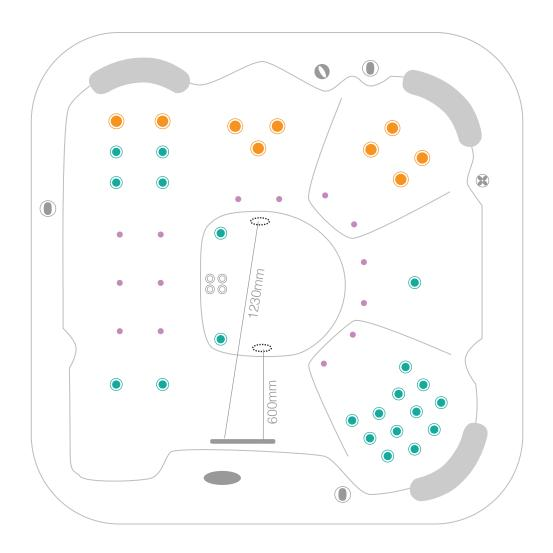
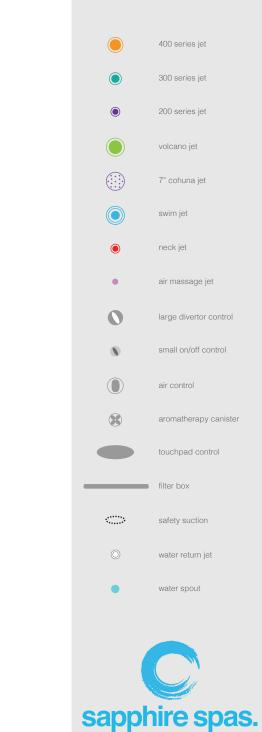
myEscape46STANDARD+

technical specifications : 2025_01 1950 x 1950 x 830

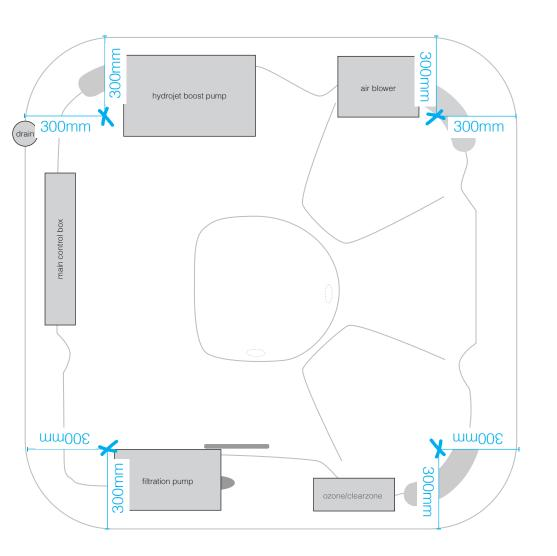




Sapphire Spas comply with Australian Standard AS1926.3-2010

myEscape46STANDARD+

technical specifications : 2025_01 1950 x 1950 x 830



LOCATION FOR PRE-POWER THROUGH SLAB (power supply in conduit or flex to be installed in concrete slab at a MAXIMUM of 40mm above slab height)



Sapphire Spas comply with Australian Standard AS1926.3-2010