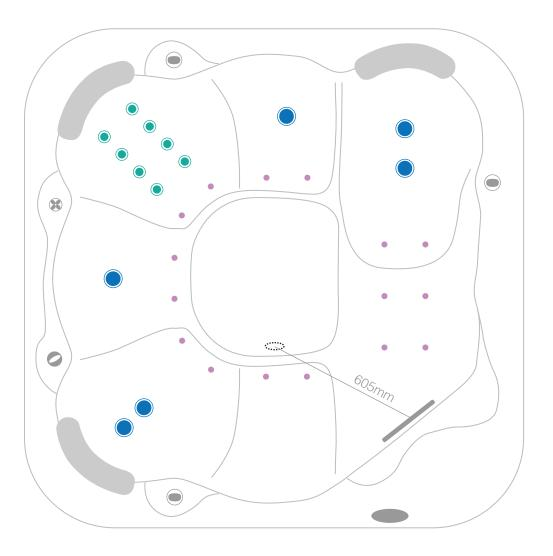
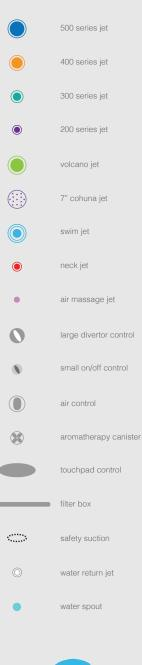
## **my**Favourite30STANDARD

technical specifications: 2023\_01

1990 x 1990 x 780



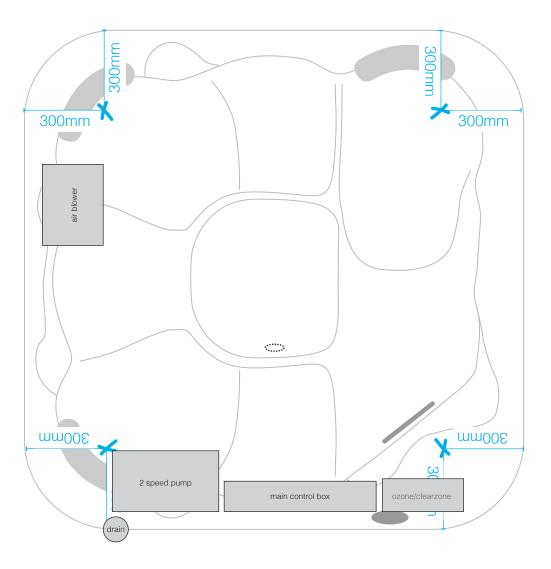




## myFavourite30STANDARD

technical specifications: 2023\_01

1990 x 1990 x 780



LOCATION FOR PRE-POWER THROUGH SLAB (power supply in conduit or flex to be installed in concrete slab at a MAXIMUM of 40mm above slab height)

